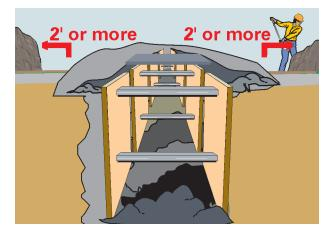


A Road Construction Industry Consortium Awareness Program



## What Else Does Trenching Require?

The employer must designate a 'competent person' in every trench job. The 'competent person' must inspect:

- At least daily and at the beginning of each shift.
- After precipitation, a thaw, and other events that could increase hazard.
- For disturbed ground, water, toxics, and other hazards.
- If walls sag or crack or if the bottom bulges.
- To keep spoil and equipment at least 2 feet from trench edge.

- If there are nearby vibration sources such as railroads or piledriving.
- That no worker is more than 25 feet from an exit ladder.



The 'competent person' should stop work if a hazard exists.

Competent person means "one who is capable of identifying existing and predictable hazards in the surroundings or working conditions ... and who has authorization to take prompt corrective measures to eliminate them."

©2009 Laborers Health & Safety Fund of North America, Washington, DC
All rights reserved. This material was produced under grant number 46C3-HT06 from the Occupational
Safety and Health Administration and is based upon work supported by the Federal Highway
Administration under grant agreement DTFH61-06-G-00007. Any opinions, findings, and conclusions or
recommendations expressed in this publication are those of the Author(s) and do not necessarily reflect
the views or policies of the U.S. Department of Labor or the Federal Highway Administration. No
statement made in this booklet should be construed to convey an impression that any member of the
consortium, its affiliates, or employees have assumed any part of the employer's exclusive legal
responsibility for providing a "safe and healthful workplace" as mandated by the Occupational Safety and
Health Act. Nor does mention of trade names, commercial products, or organizations imply endorsement
by the U.S. Government, Produced for the consortium by FOF Communications.



U.S. Department of Transportation
Federal Highway Administration



Trenches more than 4' deep meet OSHA's definition of a confined space.

## Why Are Trenches Dangerous?

A trench is an excavation deeper than it is wide. Trenches can kill:

- Workers can be buried alive.
- Cave-ins can result from stresses in walls, nearby moving vehicles and equipment, or spoil piles.
- Water can collect in the bottom.
- Flammable and toxic gases can build up.
- Gas from nearby sewer or gas lines can seep into the trench.

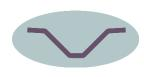
## Before digging:

- Call electrical, gas, and communications utilities.
- Use extreme caution with equipment.

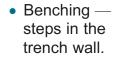
## **How Do We Prevent Cave-Ins?**

Protective systems are the methods or structures that *protect* us from cave-ins. A *protective system* must suit the soil type, the depth of the excavation, and other site conditions. It must resist without failure all loads intended or reasonably expected to be put on it.

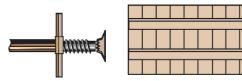
The primary types of protective systems are:



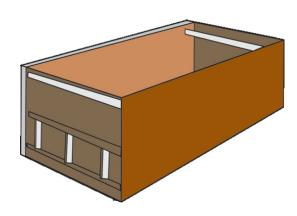
 Sloping — soil angled to increase stability.







 Shoring — a support system made of posts, wales, struts, and sheeting or hydraulic shoring. Trench Shielding — a
 protective frame or box to protect
 rescue workers after
 a cave-in.



Trenches 5 feet or deeper require support unless they are in stable rock.